

# Blinn College District Monthly Financial Report



# Blinn College District Table of Contents

	Page
EXECUTIVE SUMMARY	1
FINANCIAL SECTION	3
Operating Statements	
Statement of Budgeted Revenues and Expenditures.	4
Statement of Operating Revenues.	5
Statement of Expenditures by Function.	6
Statement of Expenditures by Category.	7
Statement of Net Position	8
Statement of Net Position Supplementary Information.	9
Investment Report by Fund.	10
SUPPLEMENTARY SCHEDULES AND GRAPHSSchedules	11
Certificate of Deposit Investment Detail.	12
Analysis of Replacements and Renovations and Capital Projects.	13
Blinn College Foundation Scholarships and Endowments.	14
Blinn College District Check Register Issued Over \$10,000	18
Operating Revenue.	19
Operating Expenditures.	20
Actual Expense by Category.	21
Cash and Investments	22

# Blinn College District Executive Summary As of March 31, 2023

# General

#### Tuition & Fees

Deferred tuition, fees, auxiliary fees, food service, housing, and parking revenue are recognized prorata over the term based on the number of months within the term.

#### State Appropriations

The FY 2023 State appropriations for formula funding and group insurance are recognized one-twelfth each month over the fiscal year, as revenues in the accompanying financial statements. Cash payments from the state are only received in 10 of the months each year, with no payments being received in January or February. State appropriations specific to employee benefits are recognized each month as the cost is incurred.

# Waivers & Exemptions

At 03/31/2023, Waivers & Exemptions issued to students for FY 2023 totaled \$3.0 million versus \$2.5 million for FY 2022. The Hazelwood exemption comprises 34% of the total Waivers & Exemptions, followed by the Bryan Early Collegiate High School at 22%, Child Protective Services waiver at 14%, Technical Concurrent & Concurrent Enrolled at 7%, Dependent when Vet is Disabled at 10% and Other at 13%.

# Net Increase (Decrease) in Educational and Auxiliary Funds

The current year increase in Educational and Auxiliary funds of \$12.7 million is \$11.3 million less than the prior year increase of \$23.9 million.

# **Unrestricted Cash Position & Transactions**

Unrestricted Cash and Cash Equivalents were \$124.8 million and \$134.6 million at 03/31/2023 and 03/31/2022, respectively.

# **Statement of Operating Revenues**

# **Tuition and Fees**

Current year net tuition and fees of \$51.7 million is \$3.1 million higher than prior year of \$48.6 million, representing an increase of 6%. The increase is primarily due to increases in Out-of-District tuition of \$1.3 million; Non-Resident tuition of \$818 thousand; General Use Fee of \$1.2 million; Lab and Course Fees of \$295 thousand; Workforce fees of \$260 thousand; and increases in waivers and exemptions of (\$472 thousand).

#### **Auxiliary Enterprises**

Current year Auxiliary Enterprises of \$8.4 million is \$894 thousand higher than prior year of \$7.5 million, representing an increase of 12%. The increase is primarily due to an increase in Food Service of \$629 thousand; increase in Bookstore of \$237 thousand; and, an increase in parking of \$83 thousand

#### Interest Revenue

Current year Interest Revenue of \$1.9 million is \$1.5 million higher than prior year of \$325 thousand, representing an increase of 470%. The increase is due to rising interest rates on investments.

## Miscellaneous Revenue

Miscellaneous Revenue is \$712 thousand and \$14.1 million at 03/31/2023 and 03/31/2022, respectively, representing a decrease of \$13.4 million. This change is due to a decrease of \$13.3 million in HEERF revenue. All HEERF funds were expended during FY2022.

# Statement of Expenditures by Function

# Operation and Maintenance of Plant

Operation and Maintenance of Plant expenditures were \$7.4 million and \$6.5 million at 03/31/2023 and 03/31/2022, respectively, representing an increase of \$941 thousand, or 14%. This expense is primarily due to increases in building maintenance of \$299 thousand and campus security of \$241 thousand.

# Athletics

Athletics expenditures were \$2.1 million and \$1.8 million at 03/31/2023 and 03/31/2022, respectively, representing an increase of \$326 thousand, or 18%. This increase is primarily due to net increases in salaries of \$251 thousand; increases in student travel of \$36 thousand; and increases in contract labor of \$41 thousand.

# Statement of Expenditures by Category

# Salaries and Wages

Staff salaries increased by \$1.8 million, or 13%. This increase is due to the hiring of vacant staff positions and the 5% salary increases effective 9/1/2022.

# Travel

Travel increased by \$332 thousand, or 47%. This increase is due to cancellation of travel restrictions related to COVID during FY22.

# Utilities and Telephone Utilities and telephone incre

Utilities and telephone increased by \$211 thousand, or 11%. This increase is due to the timing of payments for utility invoices.

# Furniture, Equipment and Property

Furniture, equipment and property increased by \$363 thousand, or 341% due to the purchase of budgeted computer equipment.

# **Statement of Net Position**

#### Assets

# **Cash in Investment Pools**

Cash in Investment Pools decreased \$28.3 million as compared to the prior year. The decrease in Cash is directly related to the recent purchases of \$15.3 million in certificates of deposit and \$3.4 million in US Treasury Notes along with a decrease in HEERF revenue reimbursement in the prior year.

# **Scholarship Fund Investments**

Scholarship Fund Investments increased \$635 thousand as compared to the prior year which is reflective of the increase in College Scholarship funds

# **Auxiliary Project Reserve Fund Investments**

Auxiliary Project Reserve Fund Investments decreased \$672 thousand as compared to the prior year. This decrease is due to the expenditure of funds for Mill Creek upgrades to accommodate eSports.

#### **Construction Funds**

Construction and Restricted Fund Investments decreased \$3.5 million. This decrease is due to the 2020 bond proceeds being fully expended on construction of the Brenham STEI building during FY2022.

## Certificate of Deposit and US Treasury

Certificate of Deposit and Treasury increased by \$18.5 million. The College purchased additional CDs: \$10 million through Multi-Bank Securities and \$5 million through Bank of Brenham and \$3.4 million of US Treasury Note.

# Other Assets

Other assets increased \$344 thousand as compared to the prior year. This increase is due to the timing of recording prepaid expenses. Prepaid expenses are now being recorded monthly rather than annually as was done in prior years.

### Capital Assets

Net Capital Assets are valued at \$229.4 million, an increase of \$29.4 million from prior year. The increase is directly related to the Brenham Science, Technology, Engineering, and Innovation Building, completion of the RELLIS Administration Building, and the implementation of GASB 87 requiring certain leases reported as capital assets.

#### **Deferred Outflows**

Deferred outflows decreased by \$5.9 million due to adjustments in GASB 68 and GASB 75 related to pensions.

# Liabilities

# **Accounts Payable**

Accounts Payable increased \$518 thousand from prior year.

#### Agency Funds

Agency funds increased \$221 thousand from prior year. This is due to more activity within the student groups as compared to the prior year. COVID restrictions were still in place for most of FY2022.

# Lease Liability

Lease Liability increased \$10.6 million from prior year. Reporting lease liability is a requirement of GASB 87 which was implemented at the end of FY2022

# **Net Pension Liability**

Net Pension Liability Related to Pensions (GASB 68) decreased \$11.8 million as compared to the prior year.

# **Deferred Inflows**

Deferred Inflows increased by \$3.4 million due to adjustments in GASB 68 and GASB 75 related to pensions.

# Net Assets

# Leases

Leases increased \$13.1 million from prior year. Reporting lease assets is a requirement of GASB 87 which was implemented at the end of FY2022

# Student Aid

Student Aid decreased \$608 thousand from the prior year.

# Net Assets

Unrestricted net assets decreased by \$4.7 million from prior year.

# FINANCIAL SECTION

	Cur	rent Fiscal Year 20		Prior FY	Monthly Va	
		Actual	% Actual	Actual	FY23 vs F	
Odi D	Budget	03/31/23	To Budget	03/31/22	Dollars	Percent
Operating Revenue State Appropriations	\$ 25,353,968	\$ 14,789,815	58%	\$ 14,789,815	\$ -	0%
State Insurance and Retirement	5,931,902	3,584,900	60%	3,475,892	109,008	3%
Tuition & Fees (Net of Allowances)	73,473,183	51,662,166	70%	48,552,305	3,109,861	6%
Auxiliary Sales (Net of Allowances)	12,909,576	8,443,907	65%	7,549,917	893,990	12%
Property Taxes	2,278,968	2,216,634	97%	2,237,240	(20,606)	-1%
Interest	500,000	1,853,199	371%	324,855	1,528,344	470%
HEERF Funding Miscellaneous Revenue	952 241	712 249	9.40/	13,289,334	(13,289,334)	-100%
Total Operating Revenue	852,241 121,299,838	712,348 83,262,969	84% 69%	813,443 91,032,801	(101,095)	-12% -9%
Total Operating Revenue	121,277,030	03,202,707	07/0	71,032,001	(1,105,032)	770
Operating Expenditures						
General Academic & Vocational Instruction	44,923,704	28,603,213	64%	26,866,681	1,736,532	6%
Public Service	265,000	72,190	27%	73,193	(1,003)	-1%
Star of Republic Museum	-	-		3,896	(3,896)	-100%
Academic Support	10,655,012	5,405,726	51%	5,058,037	347,689	7%
Library Services	1,892,817	1,104,383	58%	1,074,641	29,742	3%
Student Services	8,522,804	3,904,352	46%	3,997,647	(93,295)	-2%
Institutional Support	19,999,747	10,007,539	50%	9,303,523	704,016	8%
Operation and Maintenance of Plant	13,858,122	7,445,883	54%	6,504,686	941,197	14%
Auxiliary Enterprises Total Operating Expenditures	12,439,513	7,130,795 63,674,081	57% 57%	6,480,767 59,363,071	4,311,010	10% 7%
Total Operating Expenditures	112,330,719	03,074,081	3170	39,303,071	4,311,010	7 70
Non-Operating Expenditures						
Replacement and Renovations	-	-		909,237	(909,237)	-100%
Capital Projects - Budgeted	-	-		-	-	
Contingency	=	=		=	=	
Debt Service	8,743,119	6,933,559	79%	6,822,434	111,125	2%
Total Non-Operating Expenditures	8,743,119	6,933,559	79%	7,731,671	(798,112)	-10%
Total Expenditures	121,299,838	70,607,640	58%	67,094,742	3,512,898	5%
Net Increase (Decrease) in Educational and Auxiliary Funds	\$ -	\$ 12,655,329	100%	\$ 23,938,059	\$ (11,282,730)	-47%
Tulkus	Ψ	ψ 12,033,32 <i>)</i>	10070	Ψ 25,750,057	ψ (11,202,730)	4770
Non-Budgeted Capital Projects						
Capital Projects - Bond Funds						
2019 Bond Project - STEI Building		\$ -		\$ 1,722,831		
2020 Bond Project - RELLIS II		-	-	9,255,900		
Capital Projects - Capital Reserves		\$ -	-	\$ 10,978,731		
Brenham Campus Projects		\$ 1,912,272		\$ 2,122,120		
Bryan Campus Projects		268,523		130,960		
RELLIS Campus Projects		1,453,750	_	2,383,417		
Property Purchases		\$ 3,634,545	-	\$ 4,636,497		
Brenham Campus Property Purchase		\$ 799,984		\$ -		
Bryan Campus Property Purchase			_,	<u> </u>		
		\$ 799,984	_	\$ -		
R&R - Capital Reserves		\$ 1,717,718	-	\$		
R&R - Capital Reserves		\$ 1,/1/,/16	-	<u> </u>		
2021 Ice Storm						
Insurance Proceeds		\$ 6,746,826		\$ 5,850,229		
Disaster Repairs		C 0 C 0 2 0 1		5.005.622		
Brenham Campus Bryan Campus		6,068,381 395,741		5,085,623 361,741		
RELLIS Campus		4,883		4,883		
Schulenburg Campus		428	_	428		
Insurance Less Expenditures		\$ 277,393	- -	\$ 397,554		
2021 Hail Storm						
2021 Hail Storm Insurance Proceeds		\$ 129,451		\$ 78,602		
Disaster Repairs		ψ 12 <i>)</i> ,431		ŷ 70,002		
Bryan Campus		83,527	_	83,527		
Insurance Less Expenditures		\$ 45,924	_	\$ (4,925)		
2022 Winter Storm						
Insurance Proceeds		\$ 375,820				
Disaster Repairs		- 575,020				
Brenham Campus		210,515	-			
Insurance Less Expenditures		\$ 165,305	-			

		Current 1	Fisc	al Year 2023 Actual	% Actual	 Prior FY Actual		Monthly Va	
		Budget		03/31/23	To Budget	03/31/22		Dollars	Percent
evenues		Duager		00,01,20	10244900	 00/01/11		2011115	1 01 00110
State Appropriations									
Contact Hour Funding	\$	19,225,425	\$	11,214,831	58%	\$ 11,214,831	\$	-	0%
Student Success		5,448,137		3,178,080	58%	3,178,080		-	0%
Core Operations		680,406		396,904	58%	396,904		_	0%
Total Appropriations		25,353,968		14,789,815	58%	14,789,815		-	0%
State Group Insurance		4,183,097		2,440,140	58%	2,440,137		3	0%
State Retirement									
Teachers Retirement System (TRS)		1,406,600		939,406	67%	839,833		99,573	12%
Optional Retirement Program (ORP)		342,205		205,354	60%	195,922		9,432	5%
Total State Group Insurance and Retirement		5,931,902		3,584,900	60%	3,475,892		109,008	3%
Total State Funding		31,285,870		18,374,715	59%	18,265,707		109,008	1%
Tuition									
In-District		439,217		278,201	63%	283,524		(5,323)	-2%
Out-of-District		43,656,422		30.657.427	70%	29,330,083		1,327,344	5%
Non-Resident		2,204,422		2,630,736	119%	1,812,997		817,739	45%
Non-Funded		66,000		69,510	105%	67,830		1,680	2%
Waivers and Exemptions		(3,700,000)		(3,007,219)		(2,535,074)		(472,145)	19%
Allowances and Discounts		(3,021,360)		(2,062,050)		(1,753,753)		(308,297)	18%
Bad Debts		(30,000)		,	13%				-78%
		39,614,701		(3,970)		 (18,414)		14,444	5%
Total Net Tuition	-	39,014,701		28,562,635	72%	 27,187,193		1,375,442	3%
Fees		20. 122. 150		10 100 010	600/	10.240.071		1 170 271	<b>CO</b> /
General Use Fee		28,422,150		19,428,242	68%	18,248,871		1,179,371	6%
Lab and Course Fees		4,536,332		2,731,731	60%	2,436,576		295,155	12%
Workforce Fees		900,000		939,558	104%	 679,665		259,893	38%
Total Net Fees		33,858,482		23,099,531	68%	21,365,112		1,734,419	8%
Total Net Tuition and Fees		73,473,183		51,662,166	70%	48,552,305	_	3,109,861	6%
Auxiliary Enterprises									
Housing		4,930,871		3,095,597	63%	3,136,265		(40,668)	-1%
Food Service		5,832,895		3,626,252	62%	2,997,228		629,024	21%
Bookstore		925,000		572,449	62%	335,436		237,013	71%
Parking		1,900,000		1,730,719	91%	1,647,080		83,639	5%
Other Sources		650,000		248,910	38%	232,900		16,010	7%
Auxiliary Allowances and Discounts		(1,329,190)		(830,020)	62%	(798,992)		(31,028)	4%
Total Auxiliary Enterprises		12,909,576		8,443,907	65%	7,549,917	_	893,990	12%
Property Taxes		2,278,968		2,216,634	97%	2,237,240		(20,606)	-1%
Interest - Operating		500,000		1,853,199	371%	324,855		1,528,344	470%
Missallanassa Dassa									
Miscellaneous Revenue		415 150		465.050	1100/	454 106		11.766	20/
Educational Sales and Services		415,160		465,952	112%	454,186		11,766	3%
Foundation				76,845	100%	47,720		29,125	61%
HEERF						13,289,334		(13,289,334)	-100%
Workstudy Reimbursement		437,081		169,551	39%	 311,537		(141,986)	-46%
Total Miscellaneous Revenue		852,241		712,348	84%	14,102,777		(13,390,429)	-95%
		•				 , . ,		( - , , - ,	

	 Cur	rent	Fiscal Year 202	3	Prior FY	Monthly Variance			
			Actual	% Actual	Actual		FY23 vs F	Y22	
	Budget		03/31/23	To Budget	 03/31/22		Dollars	Percent	
Operating Expenditures									
General Academic & Vocational Instruction	\$ 44,923,704	\$	28,603,213	64%	\$ 26,866,681	\$	1,736,532	6%	
Public Service	265,000		72,190	27%	73,193		(1,003)	-1%	
Star of Republic Museum					3,896		(3,896)	-100%	
Academic Support	10,655,012		5,405,726	51%	5,058,037		347,689	7%	
Library Services	1,892,817		1,104,383	58%	1,074,641		29,742	3%	
Student Services	8,522,804		3,904,352	46%	3,997,647		(93,295)	-2%	
Institutional Support	19,999,747		10,007,539	50%	9,303,523		704,016	8%	
Operation and Maintenance of Plant									
Plant Support	4,147,827		2,272,805	55%	2,083,893		188,912	9%	
Building Maintenance	3,888,235		1,991,712	51%	1,692,268		299,444	18%	
Custodial Services	1,537,270		897,060	58%	749,889		147,171	20%	
Grounds Maintenance	640,901		310,097	48%	245,374		64,723	26%	
Campus Security	 3,643,889		1,974,209	54%	1,733,262		240,947	14%	
Total Operating and Maintenance of Plant	13,858,122		7,445,883	54%	6,504,686		941,197	14%	
Auxiliary Enterprises									
Housing	2,619,930		1,564,281	60%	1,448,829		115,452	8%	
Food Services	4,280,069		2,360,258	55%	2,300,069		60,189	3%	
Bookstore	3,000		108	0%	-			0%	
Parking	37,000		872	2%	6,633		(5,761)	-87%	
Athletics	3,279,330		2,123,006	65%	1,796,653		326,353	18%	
Student Center	1,162,750		605,000	52%	530,196		74,804	14%	
Student Activities	574,198		261,451	46%	217,691		43,760	20%	
Miscellaneous Auxiliary	 483,236		215,819	45%	180,696		35,123	19%	
Total Auxiliary Enterprises	12,439,513		7,130,795	57%	6,480,767		650,028	10%	
Total Operating Expenditures	\$ 112,556,719	\$	63,674,081	57%	\$ 59,363,071	\$	4,311,010	7%	

	Curr	rent I	Fiscal Year 202		Prior FY		Monthly Va	
			Actual	% Actual	Actual		FY23 vs F	
Calada and Wasse	Budget		03/31/23	To Budget	03/31/22		Dollars	Percent
Salaries and Wages	\$ 28,490,894	e.	15 452 549	54%	\$ 13,684,211	\$	1 769 227	120/
Staff Salaries Faculty Salaries	34,235,433	\$ \$	15,452,548	65%	\$ 13,684,211 21,553,978	Þ	1,768,337 690,332	13% 3%
•	20,071,404	Ф	22,244,310					
Benefits Total Salaries and Wages	82,797,731		10,754,408 48,451,266	54% 59%	10,361,230 45,599,419		393,178 2,851,847	4% 6%
Total Salaries and Wages	82,/97,/31		48,431,200	39%	45,399,419		2,031,047	0%
Maintenance and Operations								
Maintenance	1,798,724		1,068,100	59%	880,228		187,872	21%
Small Business Development Center	165,000		72,190	44%	73,193		(1,003)	-1%
Travel	2,250,266		1,038,006	46%	706,230		331,776	47%
Services	10,879,152		5,855,511	54%	5,364,631		490,880	9%
Consumables	6,354,155		2,292,644	36%	2,497,745		(205,101)	-8%
Utilities & Telephone	3,443,174		2,072,536	60%	1,861,953		210,583	11%
Insurance	1,092,057		1,022,108	94%	881,996		140,112	16%
Miscellaneous	1,747,726		759,798	43%	808,656		(48,858)	-6%
Facility Rental	1,614,450		572,534	35%	582,526		(9,992)	-2%
Furniture, Equipment, and Property	414,284		469,388	113%	106,494		362,894	341%
Total Maintenance and Operations	29,758,988		15,222,815	51%	13,763,652		1,459,163	11%
Total Operating Expenditures	112,556,719		63,674,081	57%	59,363,071		4,311,010	7%
Total Operating Experientates	112,330,717		05,074,001	3170	37,303,071		4,511,010	770
Non-Operating Expenditures								
Replacement and Renovations					909,237		(909,237)	-100%
Capital Projects - Budgeted								
Contingency								
Debt Service	8,743,119		6,933,559	79%	6,822,434		111,125	2%
Total Non-Operating Expenditures	8,743,119		6,933,559	79%	7,731,671		(798,112)	-10%
Total Expenditures	\$ 121,299,838	\$	70,607,640	58%	\$ 67,094,742	\$	3,512,898	5%
Non-Budgeted Capital Projects								
Capital Projects - Bond Funds		\$			\$ 1,722,831			
2019 Bond Project - STEI Building 2020 Bond Project - RELLIS II		э	-		9,255,900			
		\$	-		\$ 10,978,731			
Master Plan Projects - Unrestricted Reserve	es							
Brenham Campus Projects		\$	1,912,272		\$ 2,122,120			
Bryan Campus Projects RELLIS Campus Projects			268,523 1,453,750		130,960 2,383,417			
TEEDES Campas Frojects		\$	3,634,545		\$ 4,636,497			
Property Purchases								
Brenham Campus Property Purchase		\$	799,984		\$ -			
Bryan Campus Property Purchase		\$	799,984		\$ -			
		Э.	199,984		<u> </u>			
R&R - Unrestricted Cash		\$	1,717,718					
2021 Ice Storm								
Insurance Proceeds		\$	6,746,826		\$ 5,850,229			
Disaster Repairs			6.069.291		5 005 622			
Brenham Campus Bryan Campus			6,068,381 395,741		5,085,623 361,741			
RELLIS Campus			4,883		4,883			
Schulenburg Campus			428		428			
Insurance Less Expenditures		\$	277,393		\$ 397,554			
2021 Hail Storm		•	120 451		6 70.502			
Insurance Proceeds Disaster Repairs		\$	129,451		\$ 78,602			
Bryan Campus			83,527		83,527			
Insurance Less Expenditures		\$	45,924		\$ (4,925)			
2022 Winter Storm								
Insurance Proceeds		\$	375,820					
Disaster Repairs		Ψ	,					
		Ψ	210,515 165,305					

# BLINN COLLEGE DISTRICT Statement of Net Position March 31, 2023 and 2022

Monthly Variance

FY23 vs FY22 2023 2022 **Dollars** Percent Assets Cash in banks and petty cash (C) \$ 37,288,121 36,664,995 623,126 2% Cash in investment pools (C) 19,008,646 47,269,507 (28,260,861)-60% 1.278,610 635,454 99% Scholarship fund Investments (C) 643,156 Bond Reserve fund Investments (C) 8,778,112 8,689,307 88,805 1% 15,000,000 15,000,000 Capital and deferred Maintenance Reserve Investments 0% Technology Project Reserve Investments 2,036,075 2,010,234 25,841 1% Auxiliary Project Reserve Investments 55,114 726,737 (671,623)-92% Construction and Restricted Fund Investments (C) 3,519,831 -100% (3,519,831)Certificate of Deposit and Treasury( C ) 51,461,911 32,955,990 18,505,921 56% Accounts Receivable Student tuition and fees (net) 3.974.264 2,874,259 1,100,005 38% State appropriations 12,043,137 12,043,135 0% Other (A1) 2,244,257 2,669,892 (425,635)-16% Other assets 717 251 372.969 344 282 92% Capital assets (net) (B) 229,397,807 200,032,178 29,365,629 15% 383,283,305 365,472,190 17,811,115 5% Total Assets Deferred Outflows Deferred outflows related to OPEB (GASB 75) 13,937,410 17,448,279 -20% (3.510.869)Deferred outflows related to pensions (GASB 68) 7,678,463 10,096,571 (2,418,108)-24% Total Deferred Outflows 21,615,873 27,544,850 (5,928,977)-22% Liabilities 19% 3 195 244 2 676 584 518 660 Accounts payable Accrued payroll liabilities 5,151,901 4,857,183 294,718 6% 57% Deposits Payable 268,596 171,600 96,996 Agency Funds (A2) 822,968 601,734 221,234 37% Deferred Revenues 14.115.854 13.042.680 1.073,174 8% Student Revenue (A3) Grants and Contracts 57,117 52,905 4,212 8% Bonds payable (B) 110,159,559 (5,060,649)115,220,208 -4% Lease Liability 10,584,886 10,584,886 100% Net pension liability related to OPEB (GASB 75) 63,741,752 60,560,299 3,181,453 5% Net pension liability related to pensions (GASB 68) 10,718,973 (11,768,653) 22,487,626 -52% Total Liabilities 218,816,850 219,670,819 (853,969)0% Deferred Inflows Deferred inflows related to OPEB (GASB 75) 10.975.224 15,416,794 (4,441,570)-29% Deferred inflows related to pensions (GASB 68) 12,744,782 4,940,758 7,804,024 158% Total Deferred Inflows 23,720,006 20,357,552 3,362,454 17% Net Assets Invested in capital assets, net of related debt 105,286,816 101,200,224 4,086,592 4% Leases 13,135,693 13,135,693 100% Student aid 1,552,558 2,160,632 (608,074)-28% Debt service 8,946,867 8,918,600 0% 28,267 20 316 342 Unrestricted 15,615,506 (4.700.836)-23% Current year increase (decrease) in Net Assets 17,824,882 20,392,871 (2,567,989)-13% 162,362,322 152,988,669 9,373,653 6% Total Net Assets Total Liabilities, Deferred Inflows, & Net Assets 404 899 178 393,017,040 11 882 138 3%

# Notes

(B) Balances for each period are the prior fiscal year end balance (i.e. 8/31/2023 balance is the 8/31/2022 ending balance):

Capital Assets (net) - Capitalizable asset expenditures and the depreciation allowance are recorded at the fiscal year-end

Bonds Payable - Debt Service payments are recorded in the Statement of Current Operating Funds - Expenditures during the fiscal year are reclassified to Net Assets at the fiscal year

Net Assets - The increase (decrease) in Net Assets are allocated at the end of the fiscal year.

<sup>(</sup>A) See the accompanying Supplementary Information schedule

<sup>(</sup>C) See the current period Investment Report By Fund for the detail of these accounts

# **BLINN COLLEGE DISTRICT**

# Statement of Net Position Supplementary Information March 31, 2023 and 2022

			2023	2022
(1)	Other Receivables			
	Third Party Billings (TX Tomorrow, etc.) (a)	\$	744,962	\$ 1,778,049
	Property Tax Receivable		23,777	19,726
	Accrued Interest (b) Gov't Agency receivables (SBDC, TWC, etc.) (c)		477,379 191,932	79,251 93,853
	Miscellaneous (d)		53,630	171,018
	Student Loans (e)		752,577	527,995
		\$	2,244,257	\$ 2,669,892
(2)	Agency Funds			
	Scholarship Checks	\$	822,968	601,734
(3)	Deferred Revenue			
	Spring 2023			
	Tuition & Fees		11,210,463	10,713,381
	Auxiliary Housing & Meals and Parking		1,320,082	1,201,176
	May Mini 2023			
	Tuition & Fees		174,840	112,760
	Auxiliary Housing & Meals and Parking			
	Summer I 2023			
	Tuition & Fees		979,837	710,685
	Auxiliary Housing & Meals and Parking		480	2,250
	Summer II 2023			
	Tuition & Fees		393,422	301,378
	Auxiliary Housing & Meals and Parking		90	1,050
	Fall 2023			
	Auxiliary Housing & Meals and Parking	_	36,640	
		\$	14,115,854	\$ 13,042,680

# Notes

- (a) Third party collections have increased since February 2022.
- (b) The increase in accrued interest is directly related to the increase in interest rates during FY23.
- (c) The increase in government agency receivables is due to variances in student federal and state grant awards.
- (d) The decrease in miscellaneous receivables is due to the timing of when Foundation scholarships posted (posted earlier in FY22).
- (e) The increase in student loans is due to an increase in private student loans.

# BLINN COLLEGE DISTRICT INVESTMENT REPORT BY FUND March 31, 2023

	Coupon Interest Rate	Book Value 02/28/2023	Receipts	Interest Earnings	Distributions	Book Value 03/31/2023	Market Value 03/31/2023
Unrestricted Cash and Cash Equivalents							_
Brenham National Bank		8,767,048.44	67,011,109.01	13,875.70	(69,160,640.85)	6,631,392.30	6,631,392.30
Bank of Brenham		30,188,661.20		108,188.13		30,296,849.33	30,296,849.33
Fayetteville Bank		198,994.76	2,774.97	59.76	(1,086.02)	200,743.47	200,743.47
Citizens State Bank		150,265.21	688.85			150,954.06	150,954.06
Cash on Hand - Petty Cash	_	8,181.44	67.014.572.92	122 122 50	((0.1(1.72(.07)	8,181.44	8,181.44
Subtotal Cash in Bank and Petty Cash	_	39,313,151.05	67,014,572.83	122,123.59	(69,161,726.87)	37,288,120.60	37,288,120.60
TexPool - Unrestricted Operating Fund Balance	4.79%	106,892.67		418.59		107,311.26	107,311.26
Lone Star/General Acct Unrestricted	4.64%	884,285.98		14,902.23	(496,871.80)	402,316.41	402,316.41
LOGIC - Unrestricted	4.82%	20,625,965.72		83,683.60	(2,500,000.00)	18,209,649.32	18,209,649.32
TexStar - Unrestricted	4.61%	288,240.16		1,127.73	, , , , ,	289,367.89	289,367.89
Subtotal Cash in Investment Pools	_	21,905,384.53	-	100,132.15	(2,996,871.80)	19,008,644.88	19,008,644.88
U.S. Treasury Bill 912828WJ5 05/15/24	4.80%		3,244,110.00			3,244,110.00	3,244,110.00
Bank of Brenham CD Investment		38,158,100.82		19,845.59		38,177,946.41	38,177,946.41
Multi-Bank Securities CD Investment	_	10,039,855.00	2 244 110 00	10.045.50		10,039,855.00	10,039,855.00
Subtotal Cash in Certificates of Deposit and Treasury	_	48,197,955.82	3,244,110.00	19,845.59	<u> </u>	51,461,911.41	51,461,911.41
Unrestricted Investments Reserved for Auxiliary							
TD Ameritrade - Unrestricted		55,088.25		25.38		55,113.63	55,113.63
Subtotal Unrestricted Investments Reserved for Auxiliary	_	55,088.25	-	25.38	-	55,113.63	55,113.63
Unrestricted Investments Reserved for Technology		2 025 125 25		027.66		2.026.075.02	2.026.075.02
TD Ameritrade - Unrestricted	_	2,035,137.37 2,035,137.37		937.66 937.66		2,036,075.03 2,036,075.03	2,036,075.03 2,036,075.03
Subtotal Unrestricted Investments Reserved for Technology	_	2,033,137.37	-	937.00	<u> </u>	2,030,073.03	2,030,073.03
Unrestricted Investments Reserved for Capital Projects							
LoneStar Unrestricted	4.82%	2,896,784.33	496,871.80			3,393,656.13	3,393,656.13
Unrealized Gain (Loss) on Unrestricted Investments		(688,355.29)		97,551.84		(590,803.45)	(590,803.45)
TD Ameritrade - Unrestricted		12,791,570.96		5,576.36	(600,000.00)	12,197,147.32	12,197,147.32
Subtotal Unrestricted Investments Reserved for Capital	_	15,000,000.00	496,871.80	103,128.20	(600,000.00)	15,000,000.00	15,000,000.00
<b>Total Unrestricted Cash and Cash Equivalents</b>	_	126,506,717.02	70,755,554.63	346,192.57	(72,758,598.67)	124,849,865.55	124,849,865.55
Scholarship Fund Investments	4.79%	940 210 21		2 200 71		942 (10.02	942 (10.02
TexPool - Scholarship Fund Blue Bell Creameries, L.P.	4.79%	840,319.31 435,000.00		3,290.71		843,610.02 435,000.00	843,610.02 435,000.00
Subtotal Endowment & Scholarship Fund Investments	_	1,275,319.31		3,290.71		1,278,610.02	1,278,610.02
Subtotal Endownent & Scholarship Fund Investments	_	1,273,317.31		3,270.71		1,270,010.02	1,270,010.02
Bond Reserve Fund Investments							
TD Ameritrade - Bond Reserve		4,847,689.00		1,015.24		4,848,704.24	4,848,704.24
Unrealized Gain (Loss) on Bond Reserve		(160,660.90)		39,060.15	(260,000.00)	(381,600.75)	(381,600.75)
FHLB - 313382AX1 (Due 03/10/23)	2.13%	1,371,324.91		28,675.09	(1,400,000.00)	-	-
Unrealized Gain (Loss) on Bond Reserve Investments		14,641.09			(14,641.09)		
U.S. Treasury Bill 912828WJ5 05/15/24	4.80%	1,481,168.00	1,605,890.00			3,087,058.00	3,087,058.00
U.S. Treasury Bill 91282CCC3 05/15/24	4.51%	1,223,950.24	1 (05 000 00	CO 750 40	(1,674,641.09)	1,223,950.24	1,223,950.24
Subtotal Bond Reserve Fund Investments	_	8,778,112.34	1,605,890.00	68,750.48	(1,6/4,641.09)	8,778,111.73	8,778,111.73
Total Restricted Investments	_	10,053,431.65	1,605,890.00	72,041.19	(1,674,641.09)	10,056,721.75	10,056,721.75
	_						
Total Cash, Cash Equivalents and Investments	=	136,560,148.67	70,755,554.63	418,233.76	(74,433,239.76)	134,906,587.30	134,906,587.30
Benchmark Rate		03/31/2023	02/28/2023	01/31/2023	12/31/2022	11/30/2022	10/31/2022
182 Day T-Bill	_	4.65%	4.84%	4.68%	4.60%	4.55%	4.44%
One Year Treasury		4.55%	5.05%	4.79%	4.72%	4.78%	4.55%
Two Year Treasury		4.02%	4.67%	4.21%	4.40%	4.48%	4.42%
Five Year Treasury		3.63%	4.16%	3.63%	3.94%	3.92%	4.25%
-							

This schedule is in compliance with the Public Funds Investment Act and the Investment Policy of Blinn College

Signed:

Chancellor of the Blinn College District

Richard Carvantes
Vice Chancellor, Business and Finance/CFO

Carol Hutson for Vicki Ward Assistant Vice Chancellor, Business and Finance SUPPLEMENTARY SCHEDULES AND GRAPHS

# BLINN COLLEGE DISTRICT Certificate of Deposit Investment Detail March 31, 2023

51, 2025				Book Value			Interest			Book Value
	Maturity	Rate		02/28/2023	Re	ceipts	Earnings	Distributions		03/31/2023
Bank of Brenham	•									
Certificate of Deposit 4144	09/19/23	3.05%	\$	2,070,702.52					\$	2,070,702.52
Certificate of Deposit 6072	10/07/23	3.83%		2,078,527.83						2,078,527.83
Certificate of Deposit 6081	11/07/23	4.24%		2,081,953.75						2,081,953.75
Certificate of Deposit 6086	11/07/23	4.52%		2,067,189.74						2,067,189.74
Certificate of Deposit 6093	01/09/24	4.25%		2,610,940.57						2,610,940.57
Certificate of Deposit 6094	02/09/24	4.32%		2,615,890.16						2,615,890.16
Certificate of Deposit 6481	02/19/24	4.32%		3,036,216.54						3,036,216.54
Certificate of Deposit 6932	06/09/23	2.63%		2,268,612.70						2,268,612.70
Certificate of Deposit 6097	04/09/24	3.83%		2,616,978.10						2,616,978.10
Certificate of Deposit 6096	03/09/23	4.64%		2,592,999.23			18,214.49			2,611,213.72
Certificate of Deposit 6482	03/19/23	4.64%		3,036,731.49			1,631.10			3,038,362.59
Certificate of Deposit 6500	10/19/23	0.75%		3,038,624.80						3,038,624.80
Certificate of Deposit 6502	11/19/23	0.90%		3,042,733.39						3,042,733.39
Certificate of Deposit 7105	07/26/23	2.79%		5,000,000.00						5,000,000.00
Total Bank of Brenham CD Investment			\$	38,158,100.82	\$	-	\$ 19,845.59	\$ -	\$	38,177,946.41
				., ,						,,-
Multi-Bank Securities										
Ally Bank	03/08/24	3.25%	\$	246,000.00					\$	246,000.00
Amerant Bank NA	09/07/23	3.00%	Ψ	242,000.00					Ψ	242,000.00
Apex Bank	09/15/23	3.15%		249,000.00						249,000.00
Bank of California	10/30/23	1.95%	k	198,118.00						198,118.00
Bankers Bank of the West	03/15/24	3.15%		249,000.00						249,000.00
Beal Bank, Texas State Bank	09/13/23	3.10%		242,000.00						242,000.00
Bell Bank	01/16/24	3.20%		242,000.00						249,000.00
BMO Harris Bank	03/11/24	3.15%		246,000.00						246,000.00
BMW Bank of North America	09/18/23	0.35%	k							
				241,862.00						241,862.00
California First National Bank	02/28/24	1.30%	•	238,875.00						238,875.00
Citizens Bank	09/14/23	3.25%		242,000.00						242,000.00
City & County	03/14/24	3.40%		249,000.00						249,000.00
Connection Bank	03/12/24	3.10%		249,000.00						249,000.00
Credit Union of Texas	03/18/24	3.45%		249,000.00						249,000.00
Customers Bank	09/06/23	3.10%		242,000.00						242,000.00
Discover Bank	03/13/24	3.30%		245,000.00						245,000.00
DMB Community Bank	12/08/23	3.00%		249,000.00						249,000.00
First Carolina Bank	01/16/24	3.20%		249,000.00						249,000.00
First Oklahoma Bank	09/15/23	3.05%		249,000.00						249,000.00
First Republic Bank	09/08/23	3.00%		242,000.00						242,000.00
First Technology Federal Credit Union	09/15/23	3.40%		249,000.00						249,000.00
Forbright Bank	03/18/24	3.30%		249,000.00						249,000.00
Forte Bank	09/08/23	2.85%		249,000.00						249,000.00
JPMorgan Chase Bank	03/15/24	3.00%		247,000.00						247,000.00
Luminate Bank	09/15/23	3.10%		249,000.00						249,000.00
Morgan Stanley Bank	03/08/24	3.20%		246,000.00						246,000.00
Morgan Stanley Pvt Bank	03/15/24	3.45%		246,000.00						246,000.00
Northern Bank & Trust Company	03/18/24	3.40%		245,000.00						245,000.00
Oceanfirst Bank	09/14/23	3.05%		242,000.00						242,000.00
Old Missouri Bank	03/15/24	3.20%		249,000.00						249,000.00
Parkway Bank and Trust Company	09/08/23	3.00%		242,000.00						242,000.00
Preferred Bank	09/22/23	3.10%		249,000.00						249,000.00
Safra National Bank	10/10/23	3.05%		246,000.00						246,000.00
Santander Bank	09/07/23	3.10%		242,000.00						242,000.00
Sharonview Federal Credit Union	09/15/23	3.35%		249,000.00						249,000.00
Signature Bank	09/08/23	3.05%		242,000.00						242,000.00
Southern Bank	09/08/23	2.85%		243,000.00						243,000.00
Texas Bank	09/15/23	3.10%		242,000.00						242,000.00
UBS Bank USA	03/08/24	3.25%		249,000.00						249,000.00
Union Square Credit Union	03/06/24	3.50%		249,000.00						249,000.00
Wasatch Peaks	09/07/23	3.20%		249,000.00						249,000.00
Total Multi-Bank Investment	07/01/23	J.20 /0	\$	10,039,855.00	\$	-	\$ -	\$ -	\$	10,039,855.00
					~			T	Ψ	
<b>Total CD Investment</b>			\$	48,197,955.82	\$	-	\$ 19,845.59	\$ -	\$	48,217,801.41

<sup>\*</sup>Discount on CD purchase

# BLINN COLLEGE DISTRICT Analysis of Replacements & Renovations and Capital Projects As of March 31, 2023

Project Description	Monthly Transactions Mar-23	Project Fiscal Year to Date as of 03/31/2023	Total Project to Date as of 03/31/2023
Capital Projects - Bond Funds	With 20	45 01 05/51/2025	us 01 00/01/2020
Brenham Science, Tech, Engineering and Innovation Building	694	6,422	31,916,439
RELLIS Phase II	258,796	1,453,750	29,486,812
Total Bond Projects in Progress	259,490	1,460,172	61,403,251
Master Blan Besieste			
Master Plan Projects	187,122	268,523	782,335
Bryan New Administration/Student Services Building Brenham eSports Renovation at Mill Creek	187,122	208,323 151.129	782,333 552,709
Brenham Old Main Renovation	15,356	315,224	3,436,407
Brenham College Ave and Sidewalk	13,330	31,160	108,044
Brenham Dreyer Field	25,413	1,139,949	3,468,550
Brenham Parking Lot K	3,268	51,684	51,684
Brenham Holleman, Memorial, and Solons Halls Demolition	181,164	216,704	685,475
Total Master Plan Projects in Progress	412,323	2,174,373	9,085,204
Capital Projects	2 400	0.5 7.50	524249
Bryan Chiller Replacement and Automation	2,400	86,750	524,249
Bryan Interior Upgrades and Access	69,073	212,399	461,572
Bryan Second Floor Renovation		13,865	13,865
Bryan A C D Roof Upgrades	4.50.5	18,000	18,000
Brenham BCPA HVAC Upgrades	4,786	31,905	31,905
Brenham BCPA Roof & Gutter Replacements	20,250	20,250	20,250
Brenham Campus Property Purchase	06.500	799,984	799,984
Total Capital Projects Reserve Funds	96,509	1,183,153	1,869,825
Total Repairs & Renovations	416,571	1,334,549	1,334,549
Total of Construction and R&R	1,184,893	6,152,247	73,692,830

DESCRIPTION	CORPUS	Accum Earning September 1, 2022	Donations	Interest Earned YTD	Scholarships Awarded	Book Balance March 31, 2023
ADN FACULTY	\$ 15,000.00		\$ -	\$ 422.10	\$ -	\$ 15,614.24
ALPHA BETA ALUMNI	11,000.00	1,223.68		324.62	(540.00)	12,008.30
ALUMNI AND FRIENDS	45,000.00	6,357.76		1,411.96	(559.00)	52,210.72
ANDERSON, AGNES "ANDY"		915.42		25.23	(40.00)	900.65
ANDERSON, AGNES KARLIK - NURSING	21,760.00	2,860.22		679.01	(992.00)	24,307.23
ANDERSON, CLINTON G.	10,000.00	1,168.93		307.80	(494.00)	10,982.73
ANDERSON, ELTON B.	1 6 505 00	193.60		5.37	(204.00)	198.97
APPEL JR., MARY LOU AND ROBERT	16,525.00	1,300.63		484.72 575.22	(394.00)	17,916.35 21,132.02
APPEL, BILLYE JEAN AND ARLEIGH APPEL, CAROLINE AND ROBERT C.	19,450.57 11,000.00	1,570.23 974.13		318.53	(464.00) (529.00)	11,763.66
ARLITT, JACK WALTER	50,577.97	4,622.30		1,497.11	(2,225.00)	54,472.37
ARLITT, JACK - TECHNICAL	27,225.16	1.751.12		772.62	(1,168.00)	28,580.89
ARLITT, OLEIS H.	110,675.00	7,354.58		3,198.69	(5,273.00)	115,955.27
ASHORN BROTHERS	19,285.00	2,532.09		589.97	(985.00)	21,422.06
ATKINSON, DR ALUMNI LETTERMEN	17,520.00	1,522.10		515.37	(860.00)	18,697.47
ATKINSON, EVA BEAZLEY	12,000.00	939.60		343.62	(572.00)	12,711.22
ATKINSON, KATHERINE SMITH	34,000.00	2,640.05		993.86	(1,215.00)	36,418.92
ATKINSON, NANCY SHEPPEARD	15,945.00	1,228.50		465.45	(759.00)	16,879.95
ATKINSON, PRESIDENT EMERITUS JAMES H.	15,750.00	1,395.05		458.42	(758.00)	16,845.47
BABBITT, AUGGIE - PTA	27,811.32	3,766.17		859.24	(1,256.00)	31,180.73
BARTON, OLIVE MAE AND SARA ANN NURSING			15,000.00	77.07		15,077.07
BERGER, INEZ - REAL ESTATE SCHOLAR	15,950.00	2,665.09		496.03	(823.00)	18,288.12
BERRY, NANCY AND LEONARD	20,000.00	1,385.21	1 000 00	570.22	(862.00)	21,093.43
BISHOP, ANN SCHWARTZ	15,050.00	1,413.59	1,000.00	469.99	(331.00)	17,602.58
BLINN BIOLOGY FOR STUDENTS BLINN COLLEGE ALUMNI AND FRIENDS	15,000.00 12,200.19	1,666.61 1,783.62		463.06 379.93	(309.00)	17,129.67 14,054.74
BLINN COLLEGE ALUMINI AND FRIENDS BLINN COLLEGE FOUNDATION - BRENHAM	53,370.03	3,794.34		1,545.94	(2,567.00)	56,143.31
BLINN COLLEGE FOUNDATION - BRYAN BLINN COLLEGE FOUNDATION - BRYAN	51,873.00	3,794.34 3,690.90		1,545.94	(2,567.00)	55,126.43
BLINN COLLEGE PROFESSIONAL ASSOCIATION	24,615.00	1,921.73		722.79	(587.00)	26,672.53
BLINN COLLEGE TECHNICAL ED CENTER	1,000,279.02	219,215.74		33,882.21	(207.00)	1,253,376.97
BOB BULLOCK ENDOWED VOCATIONAL	43,941.79	3,074.59		1,273.40	(2,089.00)	46,200.77
BOCKHORN, DR. OSCAR AND IRENE	20,000.00	2,094.29		613.86	( ),	22,708.15
BOEHM SR., HENRY AND ETHEL	18,797.78	1,394.66	500.00	556.99	(893.00)	20,356.43
BOEHM, DR. AND MRS. HENRY J.	26,757.64	1,735.55		773.57	(1,259.00)	28,007.76
BOEHM, DR. HENRY J.	25,000.00	1,777.29		726.25	(1,079.00)	26,424.54
BOEHM, MR. AND MRS. ROBERT WILLIAM	16,000.00	1,801.71	500.00	501.26	(787.00)	18,015.97
BOEHM, TEDDY VANDERWERTH			15,466.20	365.72		15,831.92
BOEHNEMANN, JANE	25,265.07	2,315.09		764.03	(576.00)	27,768.19
BOEHNKE, BEN W.	20,548.44	1,831.48		616.74	(1,000.00)	21,996.66
BOEHNKE, SUE	14,364.93	1,590.65	4,050.00	535.49	(705.00)	19,836.06
BOEHM WEHRING, MR. GLENN AND KATHRYN	15,050.00	1,463.83		439.71	(730.00)	16,223.53
BOENKER, HENRY AND MARTHA AND ESTHER	15,000.00	1,485.62		446.05	(729.00)	16,202.67
BOHNE, WILBURN "BILL"	633,009.10	55,090.38		18,779.33	(25,140.00)	681,738.81
BOHNE, WILBURN "BILL" TECHNICAL BOSWELL JR., ANCEL	305,000.00 86,728.04	43,383.21 7.029.16		9,679.42 2,552.30	(2,747.00)	358,062.63 93,562.50
BRAZOS COUNTY - GO TEXAN	40,000.00	12,254.99		1,451.86	(2,747.00)	53,706.85
BRENHAM CUBS BASEBALL	20,000.00	3,408.68		650.36		24,059.05
BRENHAM ELKS (B.P.O.E.#979)	40,850.00	8,698.98		1,354.06	(1,250.00)	49,653.04
BRENHAM EVENING LIONS CLUB	18,200.00	1,980.00		546.39	(897.00)	19,829.39
BRENHAM NOON LIONS CLUB	15,000.00	1,205.76		431.11	(716.00)	15,920.86
BRENHAM ROTARY CLUB	37,786.00	2,066.11		1,107.23		40,959.34
BRENHAM UNIVERSITY WOMEN'S I - 1994	22,671.00	1,843.53		681.11		25,195.64
BRENHAM UNIVERSITY WOMEN'S II - 2003	22,151.00	2,103.74		673.89		24,928.63
BROESCHE, TRAVIS AND LUCILLE	28,900.00	2,089.51		838.38	(1,377.00)	30,450.89
BROWN FAMILY	15,000.00	1,370.21		442.93	(724.00)	16,089.14
BRYAN, SHARON AND CHIP	25,000.00	165.22		699.19		25,864.41
BRYANT, RAYMOND G.	53,286.75	4,093.87		1,552.14	(2,563.00)	56,369.76
BUCK, PORSCHA RAE	15,000.00	1,186.39		446.11	(715.00)	15,917.50
BULLARD, BRITT AND ERRIN	35,429.90	2,221.68		1,025.03	(759.00)	37,917.61
BURKHART, SUSAN	19,680.00	1,809.23		581.45	(950.00)	21,120.68
BURLESON COUNTY - GO TEXAN BURT, WALDO F.	25,000.00 14,293.29	5,826.71 1,641.03		837.53 431.15	(682.00) (704.00)	30,982.25 15,661.47
BURTON LIONS CLUB / SID B. STEVENSON	31,237.40	2,887.50		931.69	(1,000.00)	34,056.59
CALVERT, JERRY AND JAN	64,681.02	10,346.85		2,073.47	(2,182.00)	74,919.35
CANTEY FAMILY	17,250.00	1,613.86	1,000.00	537.55	(838.00)	19,563.41
CARNES, WILLIAM KENNETH	10,025.00	981.73	1,000.00	293.31	(486.00)	10,814.04
CARRINGTON, J. B.	6,465.00	549.32		190.90	(155.00)	7,050.22
CARTER, TRACY AND TAMARA I	25,000.00	1,340.60		726.40	(1,062.00)	26,005.00
CARTER, TRACY AND TAMARA II	25,000.00	1,340.60		730.47	(354.00)	26,717.07
CHESLEY, MARGARET	68,000.00	4,667.22	2,000.00	1,979.79	(3,212.00)	73,435.02
CHILDREN OF BLINN FACULTY AND STAFF	15,000.00	1,666.61		463.06		17,129.67
COATNEY, DOYLE	129,500.00	21,501.59		4,178.40	(3,351.00)	151,828.99
COLLERAIN SR., JOSEPH B.	60,000.00	7,060.86		1,848.87	(2,964.00)	65,945.73
COMMANDER, ROBERT DAVID	10,600.00	999.56		308.02	(513.00)	11,394.59
CRAWFORD, CHARLES AND GRACE	21,000.00	1,869.66		631.79	(926.00)	22,575.45
CUTRIGHT AND ALLEN ARCHITECTS	17,500.00	1,444.16		512.57	(837.00)	18,619.74
DALLMEYER, C. D BRENHAM WHOLESALE	15,000.00	1,234.59		431.85	(718.00)	15,948.44
DEBBAN-EATON NURSING	19,459.70	2,726.08		611.42	(981.00)	21,816.20
DERRICK, GERALD P.	16,057.94	2,540.28		505.60	(416.00)	18,687.82

DESCRIPTION	CORPUS	Accum Earning September 1, 2022	Donations	Interest Earned YTD	Scholarships Awarded	Book Balance March 31, 2023
DIETRICH, OSCAR AND LILLIE M.	20,000.00	1,615.92		574.74	(966.00)	21,224.66
DIETRICH, VIRGINIA AND RAYMOND	15,000.00	1,905.19		466.23	(681.00)	16,690.41
DIETRICH, W. O. AND BOBBIE DILLON, JAMES F VFW POST 7104-MELVIN H. REDDEHASE	19,562.14 15,125.00	3,266.66 1,984.97		634.28 475.39		23,463.08 17,585.36
DOBSON, LILLIAN ROSSING - RN	10,000.00	1,335.72		313.64	(256.00)	11,393.36
DONISI, BEATRICE BEDNAR	30,300.00	2,641.15		898.17	(664.00)	33,175.32
DREYER, LEROY AND JUNE	16,737.99	1,431.82		491.43	(816.00)	17,845.24
DUJKA, JOHN EXCELLENCE DUREE, SAMUEL	15,000.00 20,000.00	192.80 1,759.26		422.11 592.58	(877.00)	15,614.91 21,474.84
DURHAM, JAMES	300,000.00	23,002.71		8,776.06	(13,205.00)	318,573.77
DUSOLD, DIANNE A.M.C.H.S.	15,000.00	1,121.89		447.92	. , , ,	16,569.81
EDWARDS, ORA LEE - VOCATIONAL NURSING SCH.	15,673.10	1,476.07		474.45	(396.00)	17,227.62
EHLERT, M.H. AND IRENE EHRIG, ARTHUR H. AND MYRTLE	20,000.00 170,000.00	5,503.95 11,446.36		692.92 4,960.15	(564.00) (7,010.00)	25,632.88 179,396.50
EICHLER, E.	20,000.00	1,748.16		581.69	(877.00)	21,452.85
ELLISON, CHUCK AND TEDI	20,000.00	849.99		567.57	(422.00)	20,995.56
EVERSBERG AND DRUMM	10,000.00	1,104.07		294.29	(512.00)	10,886.35
FIRST FINANCIAL TRUST BRYAN FAMILY	15,000.00	910.73		424.25	(641.00)	15,693.98
FLENCHER, BEN AND BETSY FRANKE, JOEL & PAM	15,000.00 17,720.00	1,305.07 1,761.63		453.02 527.43	(870.00)	16,758.09 19,139.06
FREEMAN, N. W. AND NORMA	45,000.00	3,531.63		1,313.99	(2,162.00)	47,683.62
FRIENDS OF BLINN-FAYETTE COUNTY	17,241.50	1,903.00		529.77	(423.00)	19,251.27
FUCHS, ROSA LEE	26,409.53	1,987.21		758.66	(1,282.00)	27,873.39
GERMANIA FARM MUTUAL INSURANCE ASSOCIATION	16,885.00	1,282.17		494.01	(402.00)	18,259.17
GERMANIA INSURANCE GILES, ROBERT L PTK	25,000.00 19,739.54	1,517.88 1,558.95		736.77 575.96	(961.00)	27,254.65 20,913.45
GONZALES JR., JOSE GUADALUPE	15,000.00	192.80		422.11	(501.00)	15,614.91
GRAHAM MASONIC LODGE I	20,000.00	1,770.80		587.19	(1,521.00)	20,836.99
GRAHAM MASONIC LODGE II BLINN EDUCATORS	15,000.00	956.02		443.32	(500.00)	16,399.34
GRAHAM MASONIC LODGE III ALL PAST MASTERS GRIFFIN, DAVID KEITH	15,500.00 11,000.00	979.03 1,161.27		446.96 322.79	(500.00) (543.00)	16,425.99 11,941.06
HACKEMACK, R. F.	20,000.00	1,739.64		591.43	(876.00)	21,455.07
HALEY, STEVEN C. MEMORIAL THEATER ARTS	14,075.02	893.47		399.76	(603.00)	14,765.25
HALLSTEIN, EDWINA DAY	2,642,452.00	692,123.71		92,307.37	(22,375.30)	3,404,507.78
HALLSTEIN, FRED J. & EDWINA D.	60,000.00	4,622.11		1,740.82 591.02	(2,183.00)	64,179.93 21,472.33
HARRINGTON, REESE ELIZABETH HARTMAN, FRED - BRENHAM BANNER PRESS	20,000.00 13,950.00	1,758.31 1,270.99		412.51	(877.00) (673.00)	14,960.51
HASSKARL, KATHERINE MGEBROFF	33,670.00	4,220.47		1,044.24	(1,675.00)	37,259.71
HEINEKE, DR. AND MRS. GUS	29,848.85	2,332.34		886.90	(1,422.00)	31,646.08
HEJL, JOHN E CALDWELL H.S.	97,500.00	6,622.29	200 000 00	2,822.40	(4,142.00)	102,802.69
HEJL, JOHN E CALDWELL H.S. TECHNICAL HELLER, CHARLES A.	40,000.00 16,586.51	20,921.21 1,403.57	300,000.00	8,786.41 480.44	(725.00)	369,707.62 17,745.52
HEMANN, LAWRENCE H.	20,125.00	8,783.79		803.20	(723.00)	29,711.99
HENRY, WALTER AND GENEVA HOUSLEY HOLLE	21,500.00	2,125.75		640.34	(1,044.00)	23,222.08
HICKS, KATHRYN KYLE	15,200.12	2,089.39		476.50	(764.00)	17,002.01
HODDE, A.W. JR.	25,500.00 50,000.00	1,610.18	20,000,00	753.22	(1.800.00)	27,863.39
HOLT, JUDY & LARRY HONERKAMP, BETTYE PYLANT - NURSING	18,822.72	13,070.22 1,806.57	20,000.00 200.00	1,900.13 565.26	(1,800.00) (334.00)	83,170.35 21,060.56
ISENSEE, MYRTLE GEBERT	105,094.74	9,207.82	200.00	3,122.87	(3,487.00)	113,938.43
JANNER, EUGENE	21,549.62	2,639.21		654.49	(1,069.00)	23,774.32
JASTER-KRAUSE TRUST	71,164.83	6,714.57	10 000 00	2,108.58	(3,120.00)	76,867.99
JONES & CARTER, INCPLEDGER KALKOMEY, INC. ENGINEERING KENJURA, ATWOOD	15,000.00 15,130.00	1,337.54 2,226.70	10,000.00	486.35 460.91	(659.00) (767.00)	26,164.89 17,050.61
KNAPP, ERICH - MUSIC	15,000.00	1,341.20		435.71	(659.00)	16,117.91
KNOX, BENJAMIN	•	,	28,802.13	112.51	, ,	28,914.64
KOLWES, ALICE	1,917,080.85	158,310.30		56,330.13	(81,109.00)	2,050,612.28
KOLWES, ALICE - TECHNICAL	300,000.00	48,938.47	1 100 00	9,694.86 532.95		358,633.32
KRIZAN, DR. A.C. "BUDDY" AND JUDY KROLCZYK, STEVEN	17,650.00 23,422.22	1,377.01 3,899.95	1,100.00 200.00	747.56	(1,000.00)	20,659.96 27,269.73
KRUSE, BERTHA QUEBE	117,500.00	8,005.86	200.00	3,402.85	(5,268.00)	123,640.71
KRUSE, E.F BLUE BELL CREAMERIES	54,000.00	4,814.68		1,591.39	(2,600.00)	57,806.07
KRUSE, ED AND EVELYN	50,000.00	10,075.55	100.00	1,648.72	(2,002.00)	59,822.27
KRUSE, ED F. KRUSE, HOWARD W.	60,025.00 16,887.89	4,699.07 2,728.41		1,766.97 522.47	(2,912.00) (876.00)	63,579.04 19,262.78
KUBIAK, REP. DAN	10,180.00	1,255.52		304.73	(505.00)	11,235.26
LACINA AND FAMILY, L. J. AND NORMA	118,696.00	7,949.70		3,433.84	(4,742.00)	125,337.55
LAMPE, WADENE	20,000.00	1,976.64		596.95	(886.00)	21,687.59
LANE, DR. MARILYN R.	15,500.00	2,179.46	500.00	470.31	(781.00)	17,368.77
LANGE, NORWOOD AND BARBARA LAROCHE, RUTH DALLMEYER	15,793.44 15,075.00	1,832.09 1,289.36	500.00	499.74 444.26	(761.00) (723.00)	17,864.27 16,085.62
LAUTER, NEVILEE DIETRICH	15,000.00	1,283.89		441.65	(656.00)	16,069.54
LEHRMANN, OTTO	20,000.00	1,959.31		595.14	(962.00)	21,592.45
LEHRMANN, OTTO Q.	22,000.00	902.65		623.02	(517.00)	23,008.68
LETTERMAN	15,000.00	(1,139.50)		351.08	(2,070.00)	12,141.59
LEVIEN, ALFRED CLASS OF 1906 LIONS CLUB DISTRICT 2-S5	20,145.00 15,119.26	991.20 1,339.15		576.68 457.27	(643.00)	21,069.87 16,915.68
LOCKETT, REESE B.	37,500.00	2,769.97	2,000.00	1,133.01	(1,788.00)	41,614.98
LONE STAR SCHOLARSHIP	31,887.90	2,818.45		945.03	(1,405.00)	34,246.38
LOOK - LYON	15,000.00	1,155.62		445.24	(714.00)	15,886.85
LOOK-ENGEL, ALETHA	15,000.00	1,433.66		437.17	(726.00)	16,144.82

DESCRIPTION	CORPUS	Accum Earning September 1, 2022	Donations	Interest Earned YTD	Scholarships Awarded	Book Balance March 31, 2023
LOVETT, KENNETH	15,000.00	1,161.18		433.47	(714.00)	15,880.64
LUECKEMEYER, ODELL AND WILLIE MAE - WORKFORCE I	25,000.00	4,832.39		828.86		30,661.25
LUECKEMEYER, ODELL AND WILLIE MAE - WORKFORCE II	25,000.00 21,170.85	6,203.34 1,364.58		866.95 613.07	(009.00)	32,070.29 22,240.50
MACHAT, TRACY AND JOSEPH, JR. ATHLETIC MARSHALL II, OWEN	20,939.97	2,417.07		644.00	(908.00) (976.00)	23,025.04
MARTIN, CLYDE	22,242.22	2,184.25		661.93	(1,085.00)	24,003.40
MASSEY, CAROLYN	13,261.75	1,173.59		385.50	(582.00)	14,238.84
MAY, JON DEE	15,000.00	1,442.83		454.01	(727.00)	16,169.84
MCHAM, HAYLEY	31,739.68	6,032.78	537.20	1,052.47		39,362.13
MILLER, DOTTIE	15,250.00	1,526.88		454.26	(745.00)	16,486.14
MOELLER, WALDO - ACADEMIC I MOELLER, WALDO - ACADEMIC II	15,000.00 15,000.00	1,308.02 1,306.83		442.32 434.81	(657.00) (657.00)	16,093.34 16,084.64
MOELLER, WALDO - ACADEMIC III	28,610.00	3,018.51		857.80	(1,275.00)	31.211.31
MOELLER, WALDO - WORKFORCE I	20,000.00	3,511.13		653.22	(1,273.00)	24,164.35
MOELLER, WALDO - WORKFORCE II	20,000.00	4,151.54		671.02		24,822.56
MOORE FAMILY, H. L. P.	32,500.00	2,143.10		941.15	(1,289.00)	34,295.25
MORRIS, THOMAS AND RACHEL BRADHAM SPENCER	18,765.00	1,463.28	1,000.00	562.82	(447.00)	21,344.11
MORROW, CLARENCE & ETTIE RICHBURG	20,000.00	3,320.74		636.79	(1,036.00)	22,921.53
MUNKE ESTATE, LEE C. MUSKE, RONALD LEE	51,159.25 3,000.00	4,140.71 247.63		1,501.93 86.30	(1,833.00) (150.00)	54,968.89 3,183.93
MUTSCHER, GUS & GERTIE	18,866.28	1,952.52		564.27	(920.00)	20,463.07
MUTSCHER, GUS STAR OF THE REPUBLIC	10,000.20	1,732.32	25,000.00	97.66	()20.00)	25,097.66
MUTSCHER, KENNETH AGRICULTURE	41,004.20	2,356.26	.,	1,175.99	(1,748.00)	42,788.45
NEWMYER, STEVEN K. LEADERSHIP	20,000.00	1,117.38		572.73	(851.00)	20,839.11
NOACK, STEVEN AND RUTH	25,000.00	2,857.66		771.08	(572.00)	28,056.74
OELFKE, RALPH AND DAYE H.	194,019.71	18,043.78		5,739.17	(9,423.00)	208,379.66
O'MALLEY, RICHARD J. AND MARCENA	18,550.00	1,896.91		553.23	(904.00)	20,096.15
ORDER OF THE EASTERN STAR I ORDER OF THE EASTERN STAR II	15,000.00 15,000.00	1,823.56 1,823.56		455.61 458.36	(500.00) (339.00)	16,779.16 16,942.91
ORDER OF THE EASTERN STAR III	15,000.00	1,823.56		467.43	(339.00)	17,290.98
O'SHEA, WILLIAM	8,097.14	764.17		246.20		9,107.51
PATRIAS, FIESTAS	20,000.00	5,465.05		707.52		26,172.57
PEARSON, DR. BARBARA	12,880.64	1,120.90		374.51	(564.00)	13,812.05
PICONE, JOE AL & MERLE	16,245.00	1,519.22		483.77	(397.00)	17,850.99
PIERATT, LAURA LEE WILSON	15,000.00	3,324.25		509.11		18,833.36
PIERATT, W. H. "BILL"	15,000.00	3,456.34		512.79	(7.45.00)	18,969.13
PLEDGER, MAISIE LOUELLEN PLUMMER, BETTY CANTRELL	15,575.00 15,790.00	1,277.06 1,289.22		448.29 474.52	(745.00)	16,555.35 17,553.73
POHLMEYER, SARAH BETH	635,868.22	71,784.37		19,205.10	(30,301.00)	696,556.69
POWELL, BARBARA & RICHARD	25,871.09	1,666.86		745.00	(1,224.00)	27,058.95
PRENZLER, GLENWOOD AND SHIRLEY	15,000.00	1,288.45		436.13	(1,000.00)	15,724.58
QUADE, LILLIAN L. AND WILLIAM H. "DOC"	21,170.86	2,208.65		645.89	(942.00)	23,083.40
RAMPIERE, AL & ELIZABETH	23,000.00	2,094.24		678.98	(1,109.00)	24,664.23
RANKIN, MARY STONE	17,068.77	1,355.59		500.60	(407.00)	18,517.96
RANKIN, VAN DYKE RATCLIFF, MARTHA JANE PAT	11,000.00 31,520.00	1,158.88 4,229.49		326.12 985.24	(537.00) (1,580.00)	11,948.00 35,154.73
REASONER, HARRY M. AND MACEY HODGES	16,750.00	1,483.18		491.15	(600.00)	18,124.33
REESE, HOFFMANN AND KATHERINE	15,035.00	1,240.09		442.19	(360.00)	16,357.29
REMMERT, SYDNEY DELL JOHNSTON	2,389,345.13	269,657.71		72,345.90	(106,880.00)	2,624,468.74
RODGERS, DOUG AND TRISH	209,411.33	13,969.70	2,236.75	6,060.56	(9,948.00)	221,730.34
RODRIGUEZ, PETE	15,000.00	3,760.03		521.22		19,281.25
SCHAEFER, ROBERT AND EMILIE	25,136.75	2,720.56		758.39	(561.00)	28,054.70
SCHMID, SANFORD	65,000.00	9,783.58 5,780.02		2,077.78 1,956.54	(1.440.00)	76,861.36 72,376.70
SCHMIDT, JANETTE AND RUBEN SCHOENVOGEL AND FAMILY, Dr. C. W.	66,089.14 110,470.00	13,569.81		3,446.29	(1,449.00)	127,486.10
SCHOENVOGEL FAMILY I	20,000.10	1,311.75	4,894.00	694.11	(445.00)	26,454.96
SCHOENVOGEL FAMILY II	370,060.01	20,674.81	,	10,816.15	(7,875.00)	393,675.97
SCHOENVOGEL JR., C,. WALTER "WALT"	40,000.00	4,902.70		1,238.38	(1,810.00)	44,331.08
SCHOENVOGEL, A. MELTON	40,000.00	3,629.73		1,207.57	(913.00)	43,924.31
SCHOENVOGEL, CHAIRMAN WALT	148,728.56	18,293.17		4,635.52	(981.00)	170,676.25
SCHOENVOGEL, DR. AND MRS. CLARENCE	43,000.00	5,357.75		1,333.67	(1,949.00)	47,742.41
SCHOENVOGEL, DR. C.W. SCHOENVOGEL, DR. CLARENCE	40,000.00 40,000.00	3,659.27 4,096.04		1,208.38 1,220.57	(913.00) (905.00)	43,954.65 44,411.61
SCHOMBURG JR., DENNIS W.	15,290.00	1,626.15		470.00	(903.00)	17,386.15
SCHOMBURG, DORIS	15,000.00	2,750.11		493.17		18,243.28
SCHOMBURG, MELVIN AND MARY	15,000.00	1,307.60		437.39	(721.00)	16,023.99
SCHROEDER, ALLAN R.	19,023.69	2,367.36		578.67	(951.00)	21,018.73
SCHROEDER, DON AND DEBBIE	20,000.00	1,755.81		592.97	(447.00)	21,901.78
SCHROEDER, IRENE & GLIFFARD	343,175.00	31,579.97		10,171.94	(15,317.00)	369,609.91
SCHROEDER, RUDOLPH AND LATHEL	25,070.00	2,231.66		739.95	(1,207.00)	26,834.61
SCHULTE, ZANE SCHWARTZ 50th ANNIVERSARY	15,020.00	1,239.08 12,537.97		439.88 334.10	(722.00) (554.00)	15,976.97 12,318.07
SCHWARTZ, ANNIE BELLE BT		14,062.50		380.24	(795.00)	13,647.74
SCHWARTZ, ANNIE BELLE F	20,561.00	3,464.50		667.51	(175.00)	24,693.01
SCHWARTZ, CHARLES W.	.,2 02.30	11,269.25		299.28	(498.00)	11,070.53
SCHWARTZ, KAY	15,000.00	92.64	100.00	422.11		15,614.75
SCHWARTZ, WALTER		24,850.62		684.88	(1,098.00)	24,437.50
SCHWARTZ, WALTER C.	.= =	22,127.63		601.54	(988.00)	21,741.16
SEELHORST, ERNEST H - EDUCATION	45,588.48	3,145.33		1,318.52	(2,161.00)	47,891.33
SHARP, JOHN AND CHARLOTTE	33,212.17	2,885.64		983.39	(1,455.00)	35,626.20

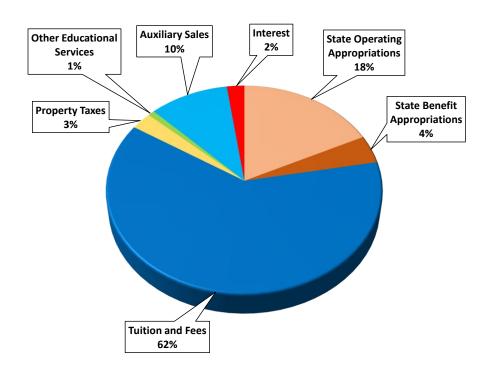
DESCRIPTION	CORPUS	Accum Earning September 1, 2022	Donations	Interest Earned YTD	Scholarships Awarded	Book Balance March 31, 2023
SHARP, OZELL	20,030.00	2,554.03		625.08	(471.00)	22,738.11
SHEPPEARD, LUCILLE CLICK	13,820.00	1,159.58		412.83	(662.00)	14,730.41
SMITH, EVELYN MARIE WILSON	15,765.00	4,431.29		536.33	(893.00)	19,839.62
SNEED, JANIS	13,413.87 90,955.37	1,317.55		398.59	(651.00)	14,479.01
SOCIAL SCIENCE SPEIR, GREGORY	17,025.00	6,638.46 1,536.00		2,644.74 511.53	(3,609.00) (820.00)	96,629.56 18,252.53
STARK, DELBERT	25,000.00	2,026.87		731.89	(1,195.00)	26,563.76
STERN, LONNIE HENRY	35,000.00	3,046.07		1,032.21	(1,562.00)	37,516.28
STOLTENBERG, PAULA K.	20,642.00	3,377.39		665.28	(531.00)	24,153.67
STOLZ, LAVERNA - MUSIC FOUNDATION	22,500.00	2,444.78		693.06		25,637.84
STOLZ, R. W.	20,000.00	2,121.98		599.55	(980.00)	21,741.53
STONE, CHASE VET TECH	15,868.13	100.72	2,023.82	460.72	(2.10.00)	18,453.39
STRANGE, ROBERT F. STRICKLAND, DONALD L AND JO	10,000.00	864.25		295.69	(240.00) (643.00)	10,919.94
STRICKLAND, DONALD L AND JO STYLECRAFT	15,000.00 30,000.00	952.84 1,759.58		433.33 861.38	(1,280.00)	15,743.18 31,340.97
THIELEMANN, ALBERT AGRICULTURE	15,000.00	638.54	992.12	441.14	(315.00)	16,756.81
THIELEMANN, ALBERT ENGINEERING	15,000.00	647.16	992.12	427.02	(631.00)	16,435.30
THIELEMANN, MARGARET M.	15,098.44	1,340.91	992.12	463.93	(675.00)	17,220.40
THIENES, NINA DUKES NURSING	33,000.00	1,769.59		961.30	(934.00)	34,796.89
THIENES, WILLIAM ENGINEERING	20,000.00	7.59		555.87		20,563.46
THOMAS, EMIL AND ELAINE	37,622.54	2,442.66	1,743.24	1,099.41	(1,621.00)	41,286.85
TIEMANN, ELTON	23,000.00	33,528.83		1,532.20	(2,070.00)	55,991.04
TIEMANN, LINDA	21,000.00	1,937.05		623.99	(925.00)	22,636.04
TIEMANN, RONNA & LON	20,000.00	1,754.25 917.36		590.85 290.34	(881.00)	21,464.10 10,739.70
TOMACHEFSKY, BERNITA TOMACHEFSKY, ODIS	10,015.00 16,000.00	1,502.90		464.80	(483.00) (774.00)	17,193.70
TOMULINSON, EDYNA KUEHN	15,501.00	1,433.54		449.62	(752.00)	16,632.16
TOTTENHAM, RUTH ELIZABETH	14,065.00	1,286.26		424.72	(354.00)	15,421.99
TOUBIN, MILTON	15,000.00	2,164.44		474.93	(500.00)	17,139.37
TOUBIN, SAM AND ROSA	25,025.00	3,056.57		780.22		28,861.80
TWIGGS, KEITH & ELIZABETH	20,000.00	2,740.45		623.81	(1,789.00)	21,575.26
TWIGGS, KEITH & ELIZABETH II	20,000.00	1,491.86		597.12		22,088.97
TYSON ENGINEERING	25,545.00	2,038.51		760.62	(1,132.00)	27,212.14
VANDERWERTH, ELLIE	20,000.00 20,000.00	1,728.50		579.37 568.13	(876.00)	21,431.87 20,984.83
VANDERWERTH, ELLIE ADELIA CARTER VANDERWERTH, THEODORE	20,000.00	1,274.70 2,567.34		612.05	(858.00) (910.00)	22,269.40
VINSON & ELKINS L.L.P.	15,000.00	1,526.73		455.47	(730.00)	16,252.19
VOELTER, DR. DONALD	16,002.00	1,370.62		471.41	(708.00)	17,136.03
WAGNER, OLIVER - MASONIC LODGE	20,000.00	1,759.36		590.09	(881.00)	21,468.45
WAHRMUND, LARRY	24,452.23	1,684.06		711.06	(1,053.00)	25,794.35
WALKER, DR. BRENDA SPEIGHTS HITS	14,610.04	1,522.90		448.23		16,581.18
WARREN MASONIC LODGE I	21,640.00	4,333.48		717.85	(750.00)	25,941.33
WARREN MASONIC LODGE III	21,640.00	4,113.94		711.74	(750.00)	25,715.69
WARREN MASONIC LODGE III WASHINGTON COUNTY ABSTRACT	21,640.00 15,000.00	3,119.11 967.68		663.25 426.40	(1,500.00) (644.00)	23,922.36 15,750.09
WASHINGTON COUNTY GO TEXAN- MILTON GASKAMP	15,260.27	3,070.77		509.31	(044.00)	18,840.34
WASHINGTON COUNTY GO-TEXAN	17,260.28	3,314.55		571.65		21,146.48
WASHINGTON COUNTY GO-TEXAN II (06/17/08)	15,000.00	4,139.61		531.77		19,671.38
WATZLAVICK, LEONA MAZOCH - NURSING	16,145.00	1,533.36		489.09	(408.00)	17,759.45
WEHRING, DOROTHY KUNRAD	55,000.00	4,801.67		1,638.09	(2,410.00)	59,029.77
WELLS FARGO	20,000.00	1,734.97		579.55	(876.00)	21,438.51
WHEELER, F. W. BERT AND MAE DEAN	20,000.00	2,469.26		570.90	(11,990.83)	11,049.32
WHEELER, F.W. BERT AND MAE DEAN NURSING I	276,000.00 603,488.50	29,783.99		8,470.67	(906.00)	313,348.66
WHEELER, F. W. BERT AND MAE DEAN NURSING II WHIGHAM, LARRY & MARY	22,525.00	61,764.12 3,037.78		18,374.36 710.23	(23,405.64)	660,221.34 26,273.02
WHIGHAM, TIMOTHY RAY	22,720.00	11,727.48		957.10		35,404.58
WHITEHEAD, TOM S. AND EDYTHE	18,349.59	1,510.34		537.20	(887.00)	19,510.13
WIESE WOODS SMITH	25,000.00	1,735.84		726.22	(1,078.00)	26,384.06
WILDER FAMILY	10,050.00	996.95		293.05	(499.00)	10,841.00
WILHELM, DON AND MARY	20,147.14	1,767.70		594.36	(883.00)	21,626.20
WILKES IV, ORAN	15,333.33	1,260.75		454.48	(278.00)	16,770.56
WINKELMANN FAMILY, NATHAN AND DARLA	15,000.00	1,564.87		460.23		17,025.10
WINKELMANN E.C. AND ELOY	65,855.00	(4,587.78)		1,658.05	(2,732.00)	60,193.27
WINKELMANN, F. C. AND FLOY WINKELMANN, SAM AND HELEN KING	84,000.00 628,413.95	5,760.71 75,775.72		2,432.53 19,158.63	(3,989.00)	88,204.24 702,970.29
WINKLER, PHILLIPS SHARPE	36,848.61	3,753.39		1,098.52	(20,378.00) (1,799.00)	39,901.51
WOODSON LUMBER CO TECHNICAL EDUCATION	20,000.00	1,790.38		591.00	(878.00)	21,503.38
YAGER FOUNDATION	20,000.00	1,800.80		591.06	(891.00)	21,500.86
YORK SR., MILTON GARRETT	22,500.00	1,826.28		658.21	(1,075.00)	23,909.49
YORK, MEREDITH GARRETT	22,500.00	1,726.41		658.97	(1,071.00)	23,814.38
YORK, MIRIAM	22,500.00	1,970.54		666.24	(553.00)	24,583.78
YORK, MIRIAM - NURSING	25,000.00	1,999.03		746.97	(623.00)	27,123.00
ZIEGENBEIN, MELVIN AND GLADYS	15,000.00	1,670.57	440 000 70	451.29	(745.00)	16,376.85
	20,333,779.10	2,738,292.19	442,929.70	639,972.88	(640,076.77)	23,514,897.10

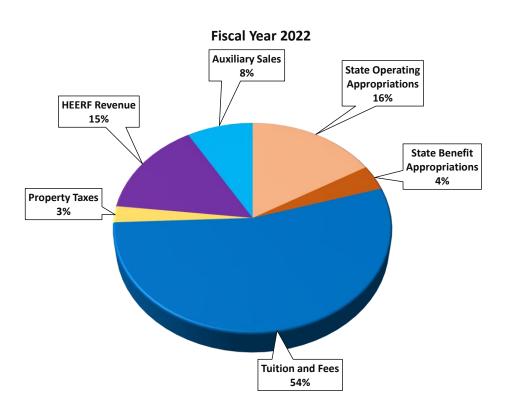
Unrealized Gain(Loss) Total Market Value as of 03/31/2023 3,035,088.31 26,549,985.41

BLINN COLLEGE DISTRICT Check Register Checks Issued Between: 03/01/2023 - 03/31/2023 (Over \$10,000)

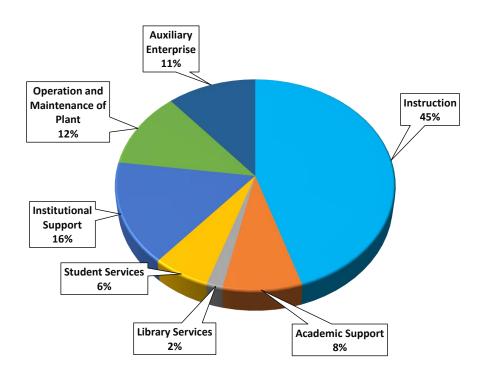
Check Number	Vendor Name	Date of Check	Amount	Description	Category
!0017139	AHI Facility Services Inc	3/7/2023	\$63,106.62	Monthly custodial services	Operations
!0017176	AHI Facility Services Inc	3/9/2023	\$94,928.27	Monthly custodial services	Operations
!0017366	AHI Facility Services Inc	3/30/2023	\$155,864.09	Monthly custodial services	Operations
!0017274	Avinext	3/23/2023	\$111,306.00	IT equipment	Operations
!0017142	Barnes & Noble College Booksellers Inc	3/7/2023	\$409,063.59	Books	Operations
!0017180	Barnes & Noble College Booksellers Inc	3/9/2023	\$16,405.72	Books	Operations
!0017143	Ben E Keith Co	3/7/2023	\$14,945.92	Food & food supplies	Operations
!0017315	BSN Sports Inc	3/28/2023	\$13,827.00	Uniforms	Operations
D0004362	BTU	3/15/2023	\$38,968.32	Utilities	Operations
10033378	Campus Optics Inc	3/28/2023	\$12,600.00	Service fee 05/05/2023-05/04/2024	Operations
!0017147	CDW Government Inc	3/7/2023	\$11,096.07	IT equipment	Operations
!0017185	CDW Government Inc	3/9/2023	\$25,899.00	IT equipment	Operations
!0017280	CDW Government Inc	3/23/2023		IT equipment	Operations
!0017317	CDW Government Inc	3/28/2023		IT equipment	Operations
D0004345	City of Brenham	3/2/2023	\$57,905.42	• •	Operations
D0004370	City of Brenham	3/16/2023	\$56,138.41		Operations
!0017186	Centre Technologies	3/9/2023	\$14,245.00	IT equipment	Operations
!0017248	Ellucian Company L P	3/21/2023	\$11,700.00	• •	Operations
!0017249	Elsevier Inc	3/21/2023		Nursing program packages	Operations
!0017322	Elsevier Inc	3/28/2023	\$24,918.15		Operations
!0017151	Green Teams Inc	3/7/2023	\$13,962.00	Monthly landscaping	Operations
!0017195	GT Distributors Inc	3/9/2023	\$28,018.42	Police dept equipment	Operations
10033267	Optimum	3/9/2023	\$15,433.95		Operations
10033272	1	3/9/2023		2023 Polaris Ranger	Operations
!0017161	Scarmardo	3/7/2023	\$17,619.33	ě	Operations
!0017290	Scarmardo	3/23/2023	\$11,763.67	Food & food supplies	Operations
!0017335	Schneider Electric Buildings Americas Inc	3/28/2023	\$22,050.00	**	Operations
10033277	Specialty Rescue & Fire	3/9/2023	\$20,000.00	Training	Operations
10033397	Supertech Inc	3/28/2023	\$33,625.00	•	Operations
!0017293	TEEX	3/23/2023	\$48,920.00	Fire Academy & investigation skills program	Operations
!0017337		3/28/2023	\$111,970.00	Assembly tester & Police academy	Operations
!0017110	Tejas Center LTD	3/2/2023	\$15,605.14		Operations
10033285	Texas A&M University-Financial Management	3/9/2023	\$15,976.56	•	Operations
10033289	Texas Energy & Automation Management Solutions Inc	3/9/2023	\$11,732.00	Support agreement March 2023-August 2023	Operations
!0017295	Thompson & Horton LLP	3/23/2023	\$11,980.75	Legal services	Operations
!0017212	Weaver and Tidwell LLP	3/9/2023	\$17,380.00	Auditing services	Operations
!0017167	Wex Bank	3/7/2023	\$10,355.35	Monthly gas charges	Operations
10033302	Yellowstone Landscape	3/9/2023	\$22,142.18	Monthly landscaping	Operations
			<del></del>		
!0017312	Aggieland Construction	3/28/2023	\$94,072.91	Library painting on Bryan campus & interior access controls	R&R Construction
!0017099	Bartlett Cocke General Contractors LLC	3/2/2023	\$248,426.00	RELLIS Phase II	R&R Construction
!0017247	Choice Consulting LLC	3/21/2023	\$22,600.00	Asbestos abatement & monitoring	R&R Construction
!0017281	Choice Consulting LLC	3/23/2023	\$11,675.00	Asbestos abatement & monitoring	R&R Construction
!0017321	Elliott Electric Supply Inc	3/28/2023	\$60,529.84	Parking lot pole replacement on Bryan Campus	R&R Construction
!0017192	FieldTurf USA, Inc.	3/9/2023	\$72,042.00	Services for Dreyer Field	R&R Construction
!0017328	Kirksey Architecture	3/28/2023	\$186,000.00	Services for Bryan Admin Building	R&R Construction
10033327	Millennium Project Solutions, Inc.	3/21/2023	\$79,131.66	Seat renovation at Dreyer Field	R&R Construction
!0017333	Rx Technology	3/28/2023	\$12,456.00	Wireless access points for Old Main Renovations	R&R Construction
10033338	Scott Equipment, LLC	3/21/2023	\$17,905.48	Washer & dryer installation at Dreyer Field	R&R Construction
!0017205	Sitek Omni Services, LLC	3/9/2023	\$58,800.00	Spencer Hall abatement services	R&R Construction
10033231	Solid Bridge Construction	3/7/2023	\$24,700.00	Higgins Branch erosion control	R&R Construction
!0017338	Tempset Controls Inc	3/28/2023	\$30,400.00	BAS system upgrades on Schulenburg Campus	R&R Construction

Fiscal Year 2023

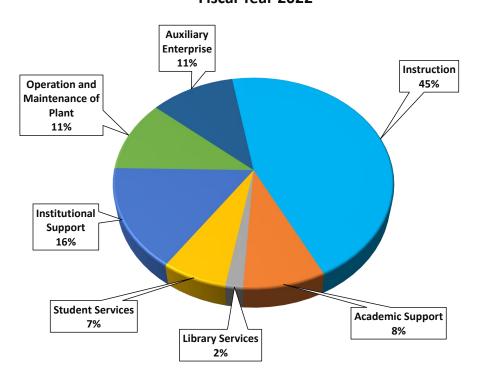




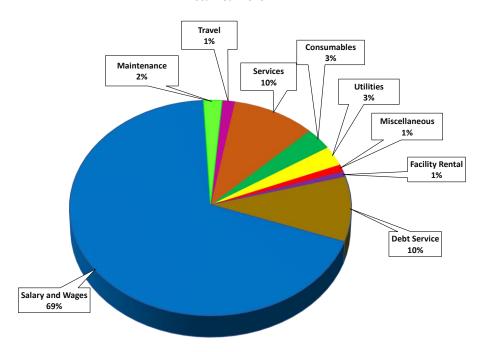
Fiscal Year 2023



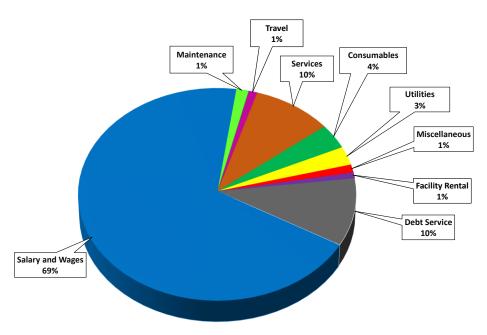
Fiscal Year 2022



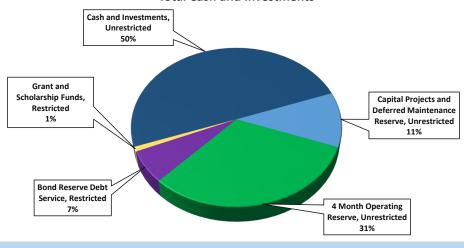
Fiscal Year 2023



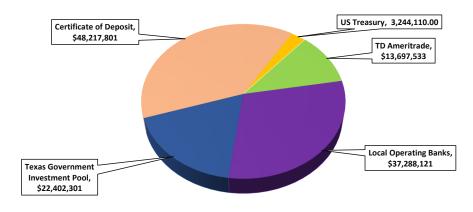
Fiscal Year 2022



Allocation of Total Cash and Investments



Composition of Unrestricted Cash and Investments



Composition of Restricted Cash and Investments

